
# The Application Rationalization PLAYBOOK

An Agency Guide to Portfolio Management





# **Table of Contents**

Introduction	3
Key Terms	3
Disclaimer	4
A Six-Step Process for Application Rationalization	5
Step 1: Identify Needs and Set Governance	7
1.1 Determine Scope	7
1.2 Set Governance	8
1.3 Identify Requirements	8
1.4 Develop Questionnaire and Templates	8
Step 2: Inventory Applications	11
2.1 Send Questionnaire to Program Offices	11
2.2 Validate Responses	11
2.3 Create New Application Onboarding Process	12
2.4 Publish Service Catalog	12
Step 3: Assess Business Value and Technical Fit	15
3.1 Review Business Value and Technical Fit Responses	15
3.2 Determine Application Dependencies	17
3.3 Identify Application Duplication	17
Step 4: Assess Total Cost of Ownership	18
4.1 Confirm Current-State TCO	18
4.2 Identify Outliers and Compare Applications in the Inventory	24
Step 5: Score Applications	25
5.1 Develop a Consistent Methodology and Score Applications	25
5.2 Engage Program Offices for Transparency and Feedback	25
Step 6: Determine Application Placement	27
6.1 Group Applications Based on Application Scores	27
6.2 Assess Future-State TCO and Hosting Options	28
6.3 Analyze Hosting Alternatives for On-Premise Applications	29
6.4 Develop Migration Strategy and Change Management Plan	30
Conclusion	33
Appendix I - Business Value Sample Questions	34
Appendix II - Technical Fit Sample Questions	36
Appendix III - Policies and Guidelines	37

#### Introduction

This playbook is a practical guide for application rationalization and IT portfolio management under Cloud Smart. It is intended to help Portfolio Managers think through their agency's approach to IT modernization. There is no one-size-fits-all application rationalization process, so agencies need to tailor their approach to fit mission, business, technology, and security needs.

Application rationalization will help federal agencies mature IT portfolio management capabilities, empower leaders to make informed decisions, and improve the delivery of key mission and business services. It requires buy-in from stakeholders across the enterprise, including senior leaders, technology staff members, cybersecurity experts, business leads, financial practitioners, acquisition and procurement experts, and end user communities. Rationalization efforts rely on leadership support and continual engagement with stakeholders to deliver sustainable change. This playbook addresses challenges and opportunities for IT leaders, managers, and technical practitioners, and offers suggestions on how to overcome structural, logistical, and other significant barriers to success.

This playbook is designed to be iterative, and agencies are encouraged to collaborate and share best practices and lessons learned. Consider joining the Cloud and Infrastructure Community of Practice (C&I CoP) to learn and engage on application rationalization. Email <a href="mailto:dcoi@gsa.gov">dcoi@gsa.gov</a> with your request to join.

## **Key Terms**

Definitions of key terms used throughout this document.

- **Application** A software program used directly or indirectly to support the program office in delivering on a business or mission function; includes mobile applications
- **Application owner** The individual or group within the program office that directly oversees an application
- Business value Qualitative and quantitative measures of an application's value
- Component A discrete unit within a federal agency, such as a bureau or department
- **Enterprise** An entire agency, including program offices and components
- **Portfolio Manager** The individual or office responsible for executing application rationalization for the entire organization<sup>1</sup>
- **Program office** The office or organization within the agency that owns or operates an application that delivers a business or mission function
- **Technical fit** A measure of an application's technological health

<sup>&</sup>lt;sup>1</sup> Per FITARA and <u>EO 13833</u>, the CIO must be involved in "all management, governance, and oversight processes related to IT." At some agencies, portfolio managers are senior members of the Office of the Chief Information Officer (OCIO), such as the chief enterprise architect, while other agencies identify other stakeholders to lead their application rationalization efforts. While agencies are free to include other stakeholders, the CIO, or a designee, must be included in the process.

#### Disclaimer

This playbook was developed by the Chief Information Officer (CIO) Council and the Cloud & Infrastructure Community of Practice, with input from key federal IT practitioners and industry representatives. This document should not be interpreted as official policy or mandated action, and does not provide authoritative definitions for IT terms. Rather, this playbook supplements existing federal IT statutes and policies, and builds upon the key components of the Cloud Smart<sup>2</sup> strategy: security, procurement, and workforce.

<sup>2</sup>See https://cloud.cio.gov/.

## A Six-Step Process for Application Rationalization

The six-step process outlined below is a structured, iterative approach to application rationalization for **IT Portfolio Managers**. The six steps provide discrete actions for agencies to consider when undergoing application rationalization. Agencies are encouraged to tailor these steps to meet organizational structures, unique requirements, and mission needs.

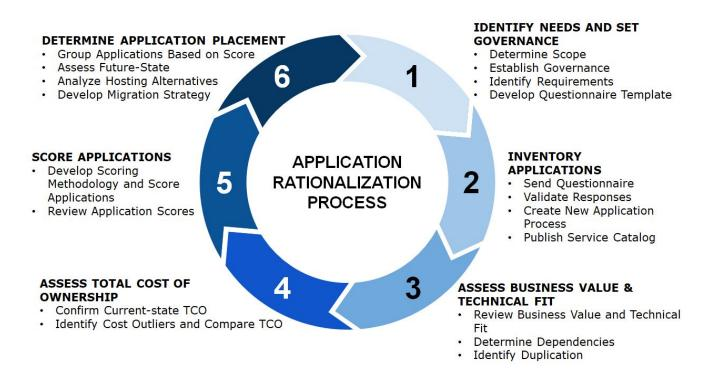


Figure 1: Application Rationalization Six-Step Process

**Step 1: Identify needs and set the governance** for the application rationalization effort. Work with stakeholders such as the agency OCIO, or other enterprise-wide leaders, to:

- Develop governance for the effort;
- Establish appropriate decision-making processes;
- Identify the right agency staff to support implementation; and
- Create working groups to provide insight from across the enterprise.

Use existing systems, such as the Capital Planning and Investment Control (CPIC) process, to inform the scope and governance of the application rationalization effort. CPIC provides agencies with a baseline system and corresponding product component inventory that is reported to OMB, sets IT governance structures, and can serve as an initial framework for application rationalization.

**Step 2: Inventory the applications** that are in-scope for the effort, and validate against existing application inventory and financial systems of record. This entails sending a questionnaire to stakeholders such as application owners, IT managers,

end users, and others across the enterprise (collectively, "program offices") who can provide relevant information pertaining to each application and service, including cost data. Having an authoritative application inventory is critical for IT leaders to make informed decisions and rationalize the agency's application portfolio.

**Step 3: Assess the business value and technical fit** of all applications in the application inventory. Analyze and validate business value and technical fit information captured in the questionnaire sent to program offices in Step 2. Engage program offices in an iterative manner to ensure collaboration across the enterprise. Review the application inventory for dependencies and duplication, to enable informed rationalization decisions.

**Step 4: Assess the total cost of ownership (TCO)** in collaboration with the program offices for all applications in the application inventory. TCO information is captured in the questionnaire sent to program offices in Step 2. Compare TCO in the current-state against estimated TCO in future-state architectures.

**Step 5: Score applications** based on the business value, technical fit, and TCO information gathered in Steps 3 and 4. This provides relative scores for all in-scope applications, and helps determine whether an application should be reviewed, rewarded, removed, or refreshed (note these are non-technical terms).

**Step 6: Determine application placement** based on the application scores and other pertinent information gathered throughout this process, including input from stakeholders. Program offices then develop and execute an iterative change management and application migration strategy.

Application rationalization is an ongoing, critical part of IT portfolio management, and is a cyclical process, as shown in Figure 1. The speed of technological change means there is constant investment in new applications, decommissioning legacy IT, and refactoring applications to reflect changing technology and business environments. Agencies must routinely and continuously update and rationalize their portfolios to enable IT managers to make informed business decisions. Application rationalization uncovers issues such as application duplication, siloed business units, and unnecessary IT costs, so agencies can address them head-on.

A full Technology Business Management (TBM) implementation of all IT expenditures and spend will provide a baseline of application portfolios aligned to business value, detailing the TCO and a breakdown of the infrastructure components and IT services.<sup>3</sup> The application details should be updated as changes occur, to maintain a current inventory for use in ongoing application portfolio management.

-

<sup>&</sup>lt;sup>3</sup> For more information on TBM, visit <a href="https://www.cio.gov/priorities/tbm/">https://www.cio.gov/priorities/tbm/</a>.

Identify Needs and Governance

Inventory Applications Assess Business Value and Technical Fit

Assess Total Cost of Ownership

Score Applications Determine Application Placement

## Step 1: Identify Needs and Set Governance

Determine the scope and set governance for the application rationalization effort, then develop a standardized questionnaire and templates for all resources shared with program offices during the application rationalization effort.

#### 1.1 Determine Scope

To determine the scope of the application rationalization effort, consider leadership and mission priorities, existing rationalization strategies, resource constraints, and strategic objectives. Use artifacts developed for other purposes to help determine scope. For example, using an Agency IT Investment Portfolio Summary, developed during the annual Capital Planning & Investment Control (CPIC) reporting process, or a strategic plan can help identify, scope, and prioritize applications. CPIC is a good starting point, since it requires agencies to report on their IT investments. While CPIC investments do not equal applications, the investments captured by CPIC can serve as a reference.

The CPIC guidance divides IT investments into Mission Delivery (Part 1); Mission Support Systems (Part 2); and IT Infrastructure, Security, and Management (Part 3). IT investments that fall under Part 2, Mission Support, are prime candidates for application rationalization, but by no means should the agency limit its scope to this area. CPIC defines an investment in this area as those supporting services that are common across all agencies including financial management, HR, acquisitions and grants management. Mission Support applications are typically not mission critical, and therefore should be the first to be rationalized. These applications can serve as use cases for other applications that are more mission critical.

CPIC reporting also leverages the TBM taxonomy to generate granularity by separating IT spending into Cost Pool and IT Towers costs for each investment, which can be associated with the related application investment costs. Beginning with the reporting cycle for Budget Year (BY) 2020, agencies will be required to report application IT Tower costs as part of their CPIC submissions. This reporting will create cost data and can be used as an opportunity to open a dialogue with Chief Financial Officer (CFO) offices about how to best determine costs at the application level. Use existing reporting mechanisms, such as CPIC, to tailor the rationalization effort to agency needs.

<sup>&</sup>lt;sup>4</sup> FY 2020 IT Budget - Capital Planning Guidance: https://www.whitehouse.gov/wp-content/uploads/2018/06/fy-2020-it-budget-guidance.pdf.

<sup>&</sup>lt;sup>5</sup> Ibid.

#### 1.2 Set Governance

Establish transparent and inclusive governance structures that signal a willingness to engage openly across the enterprise with all program offices. Many agencies note the importance of codified governance that establishes clear project objectives, decision-making procedures, and ownership responsibilities. Application rationalization typically affects every functional component of the enterprise. Agencies note the importance of senior leadership buy-in to guarantee the success of application rationalization effort. Additionally, many agencies establish working groups comprised of IT practitioners, mission support personnel, financial and CPIC officers, acquisition experts, and end users from across the enterprise. These working groups ensure application rationalization decisions are not made in a vacuum and that decisions are widely disseminated.

Governance also varies by agency. For example, some large, federated agencies use a decentralized approach to application rationalization, which empowers component-level CIOs to make those decisions. If an agency's current governance structure is working well for other aspects of enterprise-wide IT management, it should work well for this process. If not, consider establishing strong IT governance enterprise-wide.

In this step, determine the makeup of the application rationalization team to support the effort. This team should incorporate the varied perspectives within the agency while also remaining agile enough to push the effort to completion. Clear governance structures, leadership buy-in, and input from a diverse array of agency perspectives, are critical to the rationalization effort's success.

#### 1.3 Identify Requirements

Ensure the application rationalization effort aligns to current legislation (e.g., FITARA, FISMA), OMB policies (e.g., CPIC budget guidance, Software Category Management), key mission areas, and agency-specific leadership priorities. Cloud Smart pushes agencies to identify requirements and intended outcomes before deciding to purchase vendor solutions, migrate systems, or rationalize applications. By developing a **Requirements Landscape**, applications performing core mission services and applications providing support or other supplementary functions will be able to be identified. See **Appendix III** for a list of relevant government-wide legislation and policy.

## 1.4 Develop Questionnaire and Templates

Coordinating with working groups and with input from across the agency, develop a questionnaire that captures all relevant information and reporting requirements for each application. The questionnaire should have clear instructions and capture financial, business, and technical information for each application. The information captured in this questionnaire will inform Steps 3, 4, and 5 of this playbook.

An Example Questionnaire Template is attached as a spreadsheet. Tailor the attachment to meet individual business and mission needs, or use the template as inspiration in developing their own template. Questions can be modified, added to, or replaced, and the weights associated with each question can be changed to meet agencies' priorities. Additionally, a comprehensive list of **Business Value and Technical Fit Questions** is attached in **Appendices I** and **II**, respectively. Review these questions and use them as

#### Case Study: Identifying Needs and Setting Governance

Successful implementation of an application rationalization strategy requires agencies to develop proper governance structures that reflect a diverse set of agency stakeholders. This case study will demonstrate how one agency component created a robust governance structure to ensure successful implementation of an application rationalization strategy.

The component recognized that its business, mission, and IT groups needed to collaborate on matters pertaining to applications and technology. The component brought these disparate groups together under one governance. With the backing of the component's senior leadership, three recommendation bodies were chartered:

- 1. The Enterprise Architecture Board (EAB), chaired by the Chief Information Officer and vice chaired by the Deputy Chief Financial Officer;
- 2. The Enterprise Investment Board (EIB), chaired by the Chief Financial Officer and vice chaired by the Deputy Chief Information Officer; and
- 3. The Enterprise Steering Board (ESB), chaired by the Chief Operating Officer. An approval body, the Management Council (MC), was also chartered to oversee the boards' recommendations.

Today, these three boards, plus the MC, oversee proposals for new investments as well as the implementation of mandatory initiatives. The MC acts as the Information Technology Investment Review Board (ITIRB), as outlined by FITARA, to provide appropriate oversight for IT-related investments. To make sure the process is flexible, a Triage group—which consists of each board's Chair, Vice Chair, and Executive Secretary—meets weekly to review new submissions to make sure IT-related items are referred to the EAB first, prioritize critical items that need to be fast-tracked through the streamlined process, oversee the appropriate processing of requests, and plan MC or Joint Board meetings to ensure mission needs are met.

Each board has specific responsibilities. For example, the EIB is responsible for making recommendations on resource requirements and impacts while the EAB recommends ways to reduce costs by leveraging shared services and reduce technical debt through sunsetting legacy investments. These boards, with representation from across the component, work collaboratively to assess both proposed projects as well as the implementation of mandatory requirements. The structure is created to ensure that no single board could hold up the entire process. Upon completing reviews within these boards, recommendations are sent to the Management Council for final approval.

To supplement the work for these boards, the component created two governance artifacts. The first is a decision tree designed to advise when it is necessary to engage

the governance structure to employ a new project or mandated requirement. The second is an evaluation form where new requesters identify how the request aligns with the component's business needs and strategic plan goals, what the resource requirements are, what the risks are, and other relevant parts. This form is then submitted to the governance groups for adjudication.

This entire structure promotes successful application rationalization for at least three reasons. First, it promotes cross-pollination since boards are chaired and supported by different groups relevant to an application. The mission, business, IT, and operations sides for applications all are represented in this structure, ensuring that all relevant perspectives are heard and accounted for. Second, duplicative applications are prevented from growing since program offices must account for how new applications fill in a specific need that is not met in the current portfolio, and the rationale is then vetted through a robust process. Third, having established charters sends the signal that IT modernization is a priority and that all efforts to support it, including application rationalization, must be supported by the component. This process also provided regular opportunities to review the IT portfolio and assess each investment's value through three lenses. Each program area, no matter the size, scored each investment on these three criteria. The results were tallied and averaged, and a final meeting allowed for a final review of the results with the lowest scoring investments identified for modernization or elimination. Without an executive champion, the component was unlikely to achieve its desired outcomes efficiently or effectively.

Developing a governance structure alone does not lead to successful application rationalization. Upon establishing the structure, the component still needed to create artifacts and provide guidance to its constituency on how to navigate the process. This component was keenly aware of staff experiencing information overload. To alleviate this process, an IT procurement toolkit was developed that linked to policies and tools to make sure the component was successful in complying with FITARA. Creating a robust governance structure not only assisted in application rationalization, but ensured the component had an iterative, thorough structure to handle various strategic and operational needs to achieve its mission.

Identify Needs and Governance

Inventory Applications Assess Business Value and Technical Fit

Assess Total Cost of Ownership

Score Applications Determine Application Placement

## Step 2: Inventory Applications

Send program offices the application questionnaire described in Step 1.4. The questionnaire captures information pertaining to each application's business value, technical fit, and total cost of ownership (TCO). Application owners may need to request CIO or CFO staff help to identify the TCO. Validate all questionnaire responses and collect them into an authoritative application inventory. Then, use the application inventory to develop a service catalog to share with application customers and end users.

Many agencies struggle to collect authoritative application data because they lack a unified process to collect data from across their enterprise. By implementing strong Software Asset Management (SAM) and portfolio management processes, agencies gain more reliable inventory data and are able to better comply with the reporting requirements established by FITARA, the MEGABYTE Act, and CPIC Guidance. If the agency has implemented the broader TBM framework, this should provide the initial inventory of applications and can be used to complete portions of the questionnaire.

#### 2.1 Send Questionnaire to Program Offices

Send each in-scope program office the same questionnaire. This ensures uniform and reliable data collection, allowing applications to be compared in the following steps. The questionnaire should instruct agencies on who is responsible for responding, how data fields are coded, and when the questionnaire is due. Example instructions are included in the questionnaire template.

## 2.2 Validate Responses

Review questionnaire responses from all in-scope program offices for completion and accuracy, then compare them with existing inventory sources. Example inventory sources include:

- Capital Planning and Investment Control Reports (such as those submitted to OMB);
- Financial Reporting Tools;
- Authorization to operate lists & management tools;
- Cybersecurity assessment and management tools;
- Software license optimization (SLO) tools and inventories<sup>6</sup>;
- Configuration management database (CMDB) tools;
- Continuous Diagnostics and Mitigation (CDM) tools;
- Continuity of Operations Plans (COOP) and disaster recovery (DR) plans;
- Data Center Infrastructure Management (DCIM) tools;

<sup>&</sup>lt;sup>6</sup> M-16-12: Improving the Acquisition and Management of Common Information Technology: Software Licensing: <a href="https://www.whitehouse.gov/sites/whitehouse.gov/files/omb/memoranda/2016/m-16-12">https://www.whitehouse.gov/sites/whitehouse.gov/files/omb/memoranda/2016/m-16-12</a> 1.pdf.

- Data management systems;
- Hardware tracking systems;
- Licenses and service level agreements;
- Security operations tools;
- Software asset management (SAM) Tools; and
- Virtualization management systems.

#### **OMB Software License Management Policy**

When seeking out existing inventory sources, be aware of previous guidance that OMB has provided on software licenses. M-16-12: Improving the Acquisition and Management of Common Information Technology: Software Licensing<sup>7</sup> requires agencies appoint a software manager responsible for managing agency-wide commercial and commercial off-the-shelf (COTS) software service agreements and licenses, maintain a continual agency-wide inventory of software license and subscription services, and analyze inventory data to ensure compliance, consolidate redundant application, and identify cost saving opportunities.

Furthermore, M-16-12 specifically mentions commonly used IT that enables software license management including: "Software Asset Management (SAM) tools, Software License Optimization (SLO) tools, Continuous Diagnostics and Mitigation (CDM) tools, Continuous Monitoring as a Service (CMaaS), network management tools, and finance and accounting systems to report on software inventory, prices, and usage. This technology should automate: IT hardware and software asset discovery; IT asset inventory tracking; software inventory normalization; contract, purchase, and product use rights reconciliation; software license optimization; and SAM data sharing capabilities."

Follow up with the program offices if there are disparities between questionnaire responses and information from existing inventory sources. The portfolio manager now has an authoritative application inventory.

#### 2.3 Create New Application Onboarding Process

Work with the CIO, CFO, Chief Acquisition Officer (CAO), Chief Data Officer (CDO), Chief Human Capital Officer (CHCO), Chief Information Security Officer (CISO), and other leadership as applicable to ensure the relevant information captured in the questionnaire is reported for all new applications purchased from vendors or developed by or for the agency. This ensures the application inventory is continuously updated and provides value to future iterations of application rationalization.

#### 2.4 Publish Service Catalog

Consolidate information from the questionnaire with information from existing inventory sources to produce a service catalog. The service catalog should align to the TBM Service

<sup>&</sup>lt;sup>7</sup> M-16-19. Data Center Optimization Initiative: Optimization of Physical Data Centers. 8/1/2016. pp. 1, 7, 8, 10-12. <a href="https://www.whitehouse.gov/sites/whitehouse.gov/files/omb/memoranda/2016/m">https://www.whitehouse.gov/sites/whitehouse.gov/files/omb/memoranda/2016/m</a> 16 19 1.pdf.

Layer taxonomy and include information necessary for customers and users to select services that meet their needs. By leveraging the TBM Service Layer in the service catalog, agencies will ensure that both the creators of the catalog and their users share a common language, one that is being adopted across the federal Government. As the government continues to adopt TBM, the TBM Taxonomy, including the Service Layer, is subject to change. Therefore, update the service catalog accordingly.

The service catalog is different from the application inventory in that the application inventory is intended to provide discrete information about specific applications they need to make business decisions. While agencies vary in the type of information included in their service catalogs, most include the following:

- Name;
- Description;
- Service category<sup>8</sup>;
- Purchase price;
- Business and technical requirements;
- Key licensing considerations; and
- Advice for using the service.

The service catalog should be updated when the service details are updated to ensure the latest service offerings are available to customers. Without continuous updating, agencies risk offering out-of-date services to customers and users. Service catalogs that are not continuously updated lead to service portfolio duplication within agencies, which wastes time and effort that could be spent on activities of higher value.

If the agency has not yet established a service catalog, the Service Layer of the TBM taxonomy can serve as a reference for agencies when categorizing services. If the agency has implemented the TBM framework, it can use the Service Layer as a baseline to begin formalizing its service catalog.

Application Rationalization Playbook

<sup>&</sup>lt;sup>8</sup> The TBM Taxonomy 2.1 breaks out the Service Layer into six separate categories: Business Application Services, Platform Services, Infrastructure Services, End User Services, Delivery Services, and Emerging Technology.

## Agency Experience: Inventorying Applications

How agencies approach enterprise-wide application inventorying will depend on how accurate their inventories are at the start. Representatives from one interviewed agency stated that they had been building a reliable inventory since their enterprise governance efforts started in 2009, so when they rationalized their full portfolio they merely had to ask program offices targeted questions to arrive at a uniform data set. Part of the goal of the application rationalization effort should be to create a reliable and reusable process to onboard new applications and remove retired applications to keep the inventory updated.

Another agency started by finding anything resembling an existing IT asset inventory, which ended up coming from a variety of sources. The agency used the sources listed in Section 2.2 to identify and attempt to fill their information gaps without requiring excessive data calls.

Several agencies have noted the limits of using automated tools to discover applications. Specifically, automated tools cannot capture qualitative information pertaining to an application such as:

- Who within the organization has the institutional knowledge or skills required to run the application;
- What are the testing requirements for the application; and
- What types of clients or customers use the application and whether there are skills, access, or geographic user limitations or requirements for the application.

Agencies stressed that while automated tools are a good place to start when conducting an application inventory, they should be cross-referenced with data calls and existing inventory sources to ensure accuracy and reliability of application information.

Identify Needs and Governance

Inventory Applications Assess Business Value and Technical Fit

Assess Total Cost of Ownership

Score Applications Determine Application Placement

## Step 3: Assess Business Value and Technical Fit

Review the business value and technical fit responses captured in the questionnaire.

#### 3.1 Review Business Value and Technical Fit Responses

Business value can be both qualitative and subjective. For the purpose of scoring applications, develop quantitative ratings around business value so that it can be weighed against more quantitative and objective metrics like technical fit and TCO. This business value rating system should include at least the following factors:

- **Effectiveness** the extent to which an application is a solution for the goal agencies are trying to achieve;
- **Mission criticality** the degree to which an application is critical in supporting and executing the agencies' mission;
- **Utilization** usage data for the application. Inventory tools can help agencies measure usage without relying solely on requirement information provided by an application owner;
- **Complexity** the customization, unique features and functions enabled by the application. Applications with greater complexity typically require unique skills to develop and maintain, satisfy more technically difficult requirements, or pull from multiple data sources; and
- Usability how easy it is for the user or customer to operate or learn.<sup>9</sup>

Even if an application serves a core business function and is generally well reviewed by users, it must be evaluated in a forward-looking manner. Applications can become entrenched in large organizations, leading to applications being used past their support horizons, increasing their costs to operate, and becoming far more vulnerable to security breaches. Assessing an application's business value must therefore also involve assessing the potential cost of leaving it unchanged. Program offices should be able to refer to Business Impact Analyses (BIAs) and other response plans to answer questions such as, "What effect would a 24-hour unplanned outage of this application have on your organization's reputation?" If the agency has implemented the full TBM framework, the Business Capabilities layer can provide insight into the applications that are used to enable those capabilities or mission goals for further assessment. Each application will be mapped

<sup>&</sup>lt;sup>9</sup> For information on usability, use the system usability scale as a way to measure customer experience. Visit <a href="https://www.usability.gov/how-to-and-tools/methods/system-usability-scale.html">https://www.usability.gov/how-to-and-tools/methods/system-usability-scale.html</a> for more information.

<sup>&</sup>lt;sup>10</sup> Example questions like this one are provided in Appendices I and II, as well as in the attached Example Questionnaire Template.

to its relevant capability and reporting will enable the agency to start assessment at each capability, then drill down for further TCO and technical details provided by the agency's TBM cost model.

Weigh application responses based on unique agency requirements. For example, an application's mission criticality may be more important in determining its business value than complexity or utilization. An application's ability to perform core mission services, such as a legislative mandate, administration priority, or leadership objective, is often the most important factor when assessing its business value. Business value factors should be weighed in the same manner for every application under consideration to prevent bias in the application rationalization effort. The weight assigned to a given question will be factored into the application scoring process in Step 5.

Technical fit questions help agencies determine the fitness of their technology environment. These questions should capture the extent to which applications are capable of operating. Develop a rating system for the following factors to determine the technical fit for applications:

- **Technical requirements** what levels of storage, bandwidth, data, maintenance, and support are needed to make an application run;
- Software and hardware version control how often is an application updated and how much marginal effort does each update require from administrators and users;
- **Dependencies and interoperability** to what degree do other applications or systems depend on this application to run, and what disruptions in other applications would affect it;
- **Scalability and adaptability** can an application be scaled to onboard new users and can it be augmented to fit the needs of new user groups; and
- **Security standards** is an application vulnerable to security attacks and does it fit into agency risk tolerance models.

#### **Incorporating Risk into Business Value and Technical Fit**

While this playbook does not present risk as its own metric in scoring applications, risk assessment and management principles must be applied and considered throughout the application rationalization effort. This includes both the risk associated with cybersecurity vulnerabilities and the institutional risk associated with potential changes in mission, management, or contracts.

Application rationalization and cybersecurity are parallel efforts. For example, probability impact analyses for systems should be a factor in determining their business value and technical fit. A system with a high likelihood of attack, for example, will have significant constraints on its potential hosting options and therefore should be weighted differently than a system with a low likelihood of attack. Use existing BIAs when determining their risk strategy for application rationalization.

Agencies will need to consider the cost of securing applications during and after migration using the same risk management principles they currently use to make security control

decisions. An application that is a prime candidate for migration from a technical point of view may cost a great deal to secure in a new environment. Because security considerations can have a significant impact on returns on investment, CISOs and other security personnel should be engaged in the application rationalization effort from the start.

Additionally, agencies must consider the probability of changes to the agency or component itself impacting the viability of applications. The risks associated with changes in mission priorities, budget, or leadership must be considered during any enterprise-wide effort, and application rationalization is no exception. Existing processes for managing this kind of institutional risk should be used.

Migrating or removing applications could also have specific implications for IT contracts. For example, if an application's use is tethered to a contract, that contract's life cycle will impact the application's business value and technical fit. The end of a contract also carries the risk of institutional knowledge leaving with the contractors.

#### 3.2 Determine Application Dependencies

Program offices should list application dependencies as part of questionnaire responses. Determining an application's upstream and downstream dependencies will provide a more comprehensive understanding of the application's place in the ecosystem. Many systems and applications share code, databases, and functionality. Applications with many dependencies tend to have higher business value and applications that support many other applications are typically more costly to migrate or refactor. However, some types of dependencies (e.g., data, GUI) may not necessitate maintaining costly systems. Existing inventory sources or dependency mapping software can assist in this part of the application rationalization effort. Dependencies are a critical factor to consider before making rationalization decisions or recommendations.

Use commercial tools to help map and produce visualizations of their application dependencies. However, many software tools do not capture all dependencies, such as training and knowledge dependencies. Therefore, the questionnaire should still be used to validate dependencies in the application inventory. While each agency's environment will ultimately influence how these tools operate, they typically can produce results within a short timeframe.

## 3.3 Identify Application Duplication

Review the application inventory for duplication. If components are using different applications to perform similar, standard software functions, there is likely a good business case for an enterprise solution or intra-agency shared service. Often duplication occurs because program offices do not have an updated service catalog of available applications. Service catalogs that are continuously updated, reduce the risk of duplication and allow program offices to more rapidly procure existing applications and services that may be already available to them.

Identify Needs and Governance

Inventory Applications Assess Business Value and Technical Fit

Assess Total Cost of Ownership

Score Applications Determine Application Placement

## Step 4: Assess Total Cost of Ownership

Review the total cost of ownership (TCO) quantitative responses for each application and identify outliers. Work with program offices to capture the most comprehensive TCO data in the current state. Current-state TCO data for applications will be used in the following steps to assess future-state architectures and hosting options.

The information gathered from the questionnaire will work in tandem with data from implementing TBM. *If the agency has implemented the full TBM framework*, they will have the TCO of applications in their portfolio, including details of the infrastructure makeup and alignment to business capabilities.

#### 4.1 Confirm Current-State TCO

Collaborate with the program offices to review TCO-related fields captured in the questionnaire and confirm that all hidden and indirect costs are considered for each application. It may be difficult to account for all application costs because:

- Application owners may not account for infrastructure, network, storage, security, or other costs required to run the application;
- Application owners may not consider depreciation costs;
- It may be difficulty to account for enterprise and local IT;
- Program offices may not consider factors such as workforce productivity and skill requirements, operational resilience, and business agility when considering the TCO for on-premise applications; and
- Program offices may not have a clear view into enterprise-level costs such as licensing, or training, HR, or compliance.

The TBM framework helps address these issues by accounting for all IT expenditures and allocating them across all IT services and applications that are supported. However, there are non-IT costs that are relevant to applications that should be accounted for when calculating TCO. Focusing on IT costs alone will not provide a full TCO for their applications, but, where IT costs are concerned, TBM can guide agencies in identifying those for costs for applications.

The tables below list costs to consider as part of an application's TCO. While most of these examples are focused on cloud migration, not all rationalization paths lead to cloud, and not all agencies will experience cost changes in the same way. Costs identified in these tables can also apply to non-cloud environments. These costs and considerations have been mapped to the TBM Services and IT Towers, to highlight how TBM can help to determine TCO for applications.

## IT Costs<sup>11</sup>

TBM Taxonomy - Cost Pool	TBM Taxonomy - Cost Sub-Pool	Considerations
Operating Expendi	tures (OpEx)	
Internal Labor	Expense	<ul> <li>Moving to the cloud could lead to a smaller internal labor force to maintain and support applications.</li> </ul>
External Labor	Expense	<ul> <li>External labor, such as contractors, could decrease when migrating to the cloud since this work will mainly be handled by the cloud service provider.</li> <li>In preparation for a migration, external labor may be needed to prepare the agency for the new environment, at least in the near term.</li> </ul>
Outside Services	Consulting	Outside services costs could depend on how agencies contract with different cloud service
	Managed Service Providers	providers concurrently, especially in a multi-cloud environment.
	Cloud Service Providers	
Hardware	Expense	Rationalization could potentially result in the
	Lease	need for fewer servers.  • If applications are migrated to the cloud,
	Maintenance & Support	hardware maintenance will be performed by the cloud service provider.
	Depreciation & Amortization	
Lease	Expense	As applications move to the cloud, data cent
	Lease	footprints could shrink, lowering facilities and power costs in general.
	Maintenance & Support	

<sup>&</sup>lt;sup>11</sup> Note that these tables use the TBM Taxonomy 2.1. Visit the TBM Council webpage for more information: <a href="https://www.tbmcouncil.org/">https://www.tbmcouncil.org/</a>.

	Depreciation & Amortization	
Telecom	Expense	As applications move to the cloud, the
	Lease	telecom footprint could shrink since agencies will not be liable to support and maintain
	Maintenance & Support	telecom hardware and networks.
	Depreciation & Amortization	
Other	Other	• N/A
Internal Services	Shared Services	• N/A
Capital Expenditur	es (CapEx)	
Internal Labor	Capital	If moving to the cloud, transition away from a  Capture model to an Optive model. As according
External Labor	Capital	CapEx model to an OpEx model. As agencies adopt a pay-as-you-go model, they may
Hardware	Capital	experience a reduction in costs.
Software	Capital	
Outside Svcs	Capital	
Facilities & Power	Capital	
Telecom	Capital	

TBM Taxonomy - IT Tower	TBM Taxonomy - Sub-Tower	Considerations
Data Center	Enterprise Data Center	Moving to the cloud allows agencies to decommission purpose-built data centers and server closets that house and protect IT equipment. However, it often takes several years to recoup cost savings from moving applications from on-premise data centers to the cloud.
	Other Facilities	
Compute	Servers	Software:

	Unix Midrange Converged Infrastructure High Performance Computing Mainframe	requirements may necessitate software changes.  Moving to cloud providers may decrease costs through volume purchasing.  Hardware:  Rationalization could potentially result in the need for fewer servers.  Decommissioning:  Applications to be decommissioned may incur costs (e.g., scrubbing and returning hardware).
Storage	Online Storage Offline Storage Mainframe Online Storage Mainframe Offline	Storage:     Costs will be shared by multiple applications instead of being dedicated.     Moving to cloud providers may decrease costs through volume.
Network	Storage  LAN/WAN  Voice  Transport	Bandwidth:  Increasing the number of users of an application may incur costs to increase that application's bandwidth.  If an application is migrated to the cloud, upticks in usage could be absorbed by the cloud provider.
Platform	Database  Middleware  Mainframe Database  Mainframe Middleware	Upfront:  Initial configuration and implementation will incur costs.  Using pre-configured system images can decrease configuration costs.
Output	Central Print	Moving to the cloud is unlikely to affect Output.
End User	Workspace  Mobile Devices  End User Software	Once agencies have migrated, much of the support and troubleshooting work will be handled by the cloud service provider (e.g., IT Help Desk), potentially decreasing costs.

	Network Printers	
	Conferencing & AV	
	IT Help Desk	
	Deskside Support	
Application	Application Development	Moving to the cloud reduces costs associated with developing and supporting existing applications. However, customized
8.0	Application Support & Operations	applications. However, custoffized applications lifted-and-shifted into cloud environments may require increased development and support functions, increasing the associated costs. Many
	Business Software	agencies noted the significant cost of refactoring and modernizing applications to work effectively in the cloud.
Delivery	IT Services Management	As responsibility for IT Services Management and Program, Product & Project Management      As responsibility for IT Services Management
	Program, Product & Project Management	shifts to cloud service providers, cost savings may occur.
	Client Management	
	Operations Center	
Security & Compliance	Security	Intrusion Detection and Prevention:         New technologies increase the potential for misconfiguration, introducing new vulnerabilities.         Mainframes typically face fewer
	Compliance	intrusion attempts than servers or cloud instances.
	Disaster Recovery	<ul> <li>Fewer applications will result in fewer potential vulnerabilities.</li> <li>Continuity of Operations Plan (COOP):         <ul> <li>Cloud service provider develops COOP plan when applicable after migration.</li> </ul> </li> <li>Disaster Recovery (DR):         <ul> <li>Cloud service provider develops DR plan during migration.</li> </ul> </li> <li>Trusted Internet Connection (TIC):         <ul> <li>May require secure network connections to cloud service providers.</li> </ul> </li> </ul>

		<ul> <li>Moving to TIC-like controls in the cloud may be more cost effective than traditional gateways.</li> </ul>
IT Management	IT Management & Strategic Planning	Licenses:
	unavailable, individual licenses could increase cost per application.  Architecture  unavailable, individual licenses could increase cost per application.  Migration and rationalization should	
result in fewer licenses overall, volume purchases.	•	
	IT Vendor Management	

Below are other relevant application costs that may not appear to be immediate IT costs but are still relevant in determining TCO. If agencies do not account for the non-IT costs relevant to their applications in determining TCO, they may struggle to capture the true cost of their applications in any future-state scenario.

#### **Other Relevant Costs**

Costs	Considerations	
Certifications	Current employees may require new certifications.	
Reassignment	Current employees may need to be onboarded in new roles. Staff moving to new roles may require incentives.	
	Moving to modern technologies may reduce the need for reassignment of staff from outmoded roles over time.	
Human Resources	Onboarding current employees in new roles and leveraging HR offices for change management processes will incur costs.	
IT Training	Targeted training around DevOps, Agile, cloud, and other modern technologies may be required for current employees; additionally, new specialists may need to be hired.	
	Fewer training support staff may be needed due to a decrease in overlapping software solutions.	
Software Patching	Fewer applications will decrease the hours spent on patching. Cloud providers typically automatically patch for many OS vulnerabilities.	
Authority To	Initial changes in authorities will require new ATOs.	
Operate (ATO)	Migration should result in fewer authorities overall.	

Many agencies have functional and business silos throughout their organizations. For example, business units are often not responsible for cross-functional costs, such as the operation of a network or agency-wide data center. To overcome these types of challenges, agencies must encourage and allow all relevant stakeholders to participate in the application rationalization effort. Populating working groups with individuals from across functions and business units can mitigate some of the risks associated with business silos.

Another challenge for agencies is that vendors rarely break out costs to the granular level needed to conduct TCO analysis. For instance, IT vendors send invoices to agencies for services delivered, but rarely break out costs in a way that is useful for agencies to analyze the TCO for the application. This is especially true for firm-fixed-price contracts. Agencies must also consider additional costs that vendors do not typically account for, such as the cost to train employees on how to use an application or additional hardware costs required to use the application.

A full TBM implementation helps address some of these issues by compiling disparate data sources needed to determine application TCO. These may initially be high-level estimates, but can provide the framework for continuous improvement as additional details become available. The initial implementation will highlight areas that need additional granularity in data, which can provide opportunities for better agency solutions as new solutions are developed to capture data.

Finding the appropriate data to accurately calculate application TCO requires an iterative process that involves many stakeholders including an application owner, other business managers, and vendors. Work with program offices to review the list of potential costs listed in the table above and work collaboratively to overcome cost accounting barriers. A complete view of the TCO for applications remains a challenge for agencies and industry. Agencies should think through the Cost Pools and IT Tower categories that affect TCO.

## 4.2 Identify Outliers and Compare Applications in the Inventory

Work with program offices to ensure the most accurate and complete current-state TCO information is captured in the questionnaire, especially in the event that outliers are identified (i.e., applications whose TCO are decidedly different when compared to other applications). While what constitutes an outlier will differ by agency, an application that demonstrates extreme variances in cost when compared to the entire inventory takes priority in validation.

Upon determining the current-state TCO, leverage the governance structure for review. In doing so ensures that the effort includes the perspectives of senior leadership, like the chief enterprise architect, thereby supplementing any review or validation performed with program offices.

Identify Needs and Governance

Inventory Applications Assess Business Value and Technical Fit

Assess Total Cost of Ownership Score Applications Determine Application Placement

## Step 5: Score Applications

Coordinating with working groups, develop a methodology to score applications based on information from previous steps. An application score helps portfolio managers determine whether to review, reward, remove, or refresh existing applications, but it does not determine the final application end-state. Step 6 will explain in further detail the distinctions between review, reward, remove, and refresh and how they relate to applications.

#### 5.1 Develop a Consistent Methodology and Score Applications

Coordinate with working groups to develop a scoring methodology that incorporates business value, technical fit, and TCO. A consistent scoring methodology ensures scores are unbiased and clear. The case study at the end of this section goes into greater detail about how one agency modified an existing scoring methodology to meet the agency's needs.

#### 5.2 Engage Program Offices for Transparency and Feedback

Develop a communications strategy that enables stakeholders to learn about the scoring process, understand how information will be shared, and provide feedback.

Share application scores with all program offices and application owners, to provide transparency into how applications perform across the enterprise. Promote internal discussions around solutions to better meet business or technical requirements.

Anticipate that some program offices will be reluctant to share information on their applications. To mitigate resistance and promote collaboration, be proactive in soliciting feedback from the program offices. Constant communication with program offices will not only provide ample opportunities to collect feedback, but can develop trust and relationships for future iterations of application rationalization and/or IT initiatives. The more iterative, agile, and collaborative the effort becomes, the more likely program offices are to support the effort overall.

Host office hours for application owners to talk to the application rationalization team. Create FAQs about the scoring process and the rationale behind the questionnaire. Conduct workshops for program offices to demonstrate how to score an application, to familiarize staff with the process.

Regular, ongoing communication can develop trust and improve relationships, paving the way for greater cooperation on future initiatives. The more iterative, agile, and collaborative the process, the more likely program offices are to support the effort.

## Case Study: Scoring Applications

There several scoring methodologies to choose from when implementing an application rationalization strategy, including modifying an established methodology to meet agency needs. Here's an example of adapting Gartner's Tolerate, Invest, Migrate, Eliminate (TIME) methodology by breaking out Tolerate and Migrate into different levels.

Tolerate	T1 - In 'keep the lights on' mode, and only critical fixes are completed (e.g., resolve issues only if an application cannot be used at all, or can only be used with major workarounds, or to mitigate significant vulnerabilities). No development, modernization and enhancement (DM&E). Only operations and maintenance (O&M).
roiciate	T2 - Tolerated with enhancements. Mostly O&M with some DM&E.
	T3 - Tolerated, likely to be considered for migration in the next one to three years. Needs a migration plan. Mostly O&M with DM&E for migration planning.
	M1 - Applications whose technology/platform/hardware are being modernized; applications satisfy drivers to move to a new platform or technology. Technology focused.
Migrate	M2 - Applications whose capabilities are migrating to a new solution; applications satisfy drivers including improved integration with other applications. Technology/platform/hardware should be modernized as part of this migration. Business focused.

The Invest and Eliminate quadrants do not have any further breakdowns, but do require certain prerequisites. For example, to tag an application for investment, an application must have an approved business case or 50% or more budgeted for DM&E; for elimination, an application must have a data migration plan. Adding another level of granularity to the TIME-based methodology makes the scoring methodology more intuitive. To support this level of specificity, the agency questionnaire mapped back to specific quadrants and levels.

After defining a standard methodology, the agency executed a communications strategy to explain the methodology to stakeholders, creating a presentation to brief application owners on the scoring methodology, definitions of key terms, the project schedule, and other relevant information, and provided a collaborative environment for application owners to ask questions about the application rationalization strategy.

Identify Needs and Governance

Inventory Applications Assess Business Value and Technical Fit

Assess Total Cost of Ownership

Score Applications



## Step 6: Determine Application Placement

Recommend an application's placement based on the application score, in collaboration with relevant stakeholders.

#### 6.1 Group Applications Based on Application Scores

Group applications into the appropriate categories and develops a structured process to assess the hosting options for each application. In the template, applications are grouped into four categories: review, reward, refresh, or remove.

- **Review** applications with low business value and high technical fit. These applications are candidates to maintain current funding levels, explore opportunities to enable greater business value, and consider lower-cost alternatives.
- **Reward** applications with high business value and high technical fit. These applications are candidates for increased investment, enhanced functionality, and expanded use across the enterprise.
- **Refresh** applications with high business value and low technical fit. These applications are candidates for increased investment to ensure the same high-level business value is delivered by more modern and secure systems.
- **Remove** application with low business value and low technical fit. These applications are good candidates to decommission or to consolidate their functions within another application.

Figure 2, which uses dummy data, visualizes how applications will be scored. Consider modifying the parameters of the scoring quadrants to best meet your agency's needs.

Alternative scoring methodologies use different terms and criteria. Below is a list of scoring methodologies. Note that inclusion in this list is not an endorsement of any methodology, but to provide a sample of scoring methodologies. Agencies are encouraged to research application scoring methodologies, adopt a pre-existing methodology and tailor it to their needs as appropriate, or develop a new methodology altogether:

- Gartner's Tolerate, Invest, Migrate, Eliminate (TIME)
- Forrester's Wave Methodology
- Deloitte's Application Rationalization Methodology

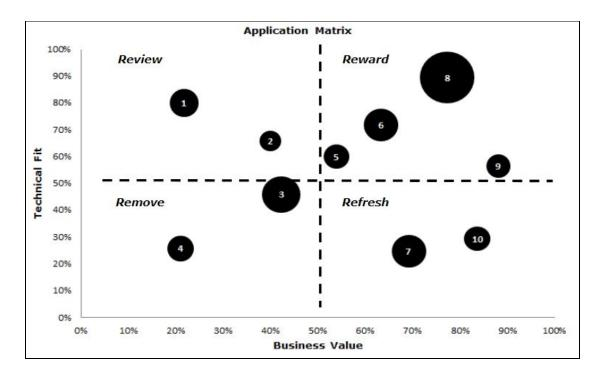


Figure 2: The application matrix with quadrants overlaid. Applications with a greater TCO per user will appear as larger circles. Determine the appropriate point to delineate between applications to review, reward, refresh, and remove based on agency needs and available resources, and the relative sizes of each quadrant.

#### 6.2 Assess Future-State TCO and Hosting Options

Since agencies have already determined their current-state TCO drivers, they can use the current state as a guide for the future state, post-rationalization TCO. While the current-state TCO may not inform all aspects of the future-state TCO, it will at least provide agencies with a reference point. For example, in Step 4, HR costs related to applications may be identified. As future-state TCO is determined, it is important to account for potential changes in HR costs alongside changes in service delivery costs. Costs identified in Step 4 can be used to strategically build out future-state TCO accounting to include all.

Future-state TCO is an important factor in assessing hosting options, but improved service delivery and customer satisfaction are major goals as well. Just because a hosting option saves money does not necessarily mean it is the option agencies should choose. Hosting options should be compared by costs, resiliency, reliability, agility, security, and service delivery. These options should be weighted in a manner consistent with agency business and mission goals. For example, the agency whose primary mission involves working with classified or otherwise sensitive information may have to weigh security considerations more heavily than other factors. Similarly, cost may eventually become a primary consideration for agencies that face budget constraints that would otherwise hamper their primary mission objectives. While there is no one method of weighing these factors, the process of assigning weights should be conducted in a transparent manner, with input from major stakeholders across the enterprise.

#### 6.3 Analyze Hosting Alternatives for On-Premise Applications

When migrating from an on-premise solution to a new hosting environment, there are up-front costs associated with:

- Assessing the current-state;
- Planning for migration;
- Getting stakeholder buy-in;
- Running parallel systems;
- Vendor management;
- Training and reskilling; and
- Refactoring and replatforming existing applications if necessary.

Agencies will often experience a "migration bubble." As agencies act on these decisions, they will realize the benefits of hosting in a new environment (e.g., increased worker productivity, greater scalability and agility, and operational resilience). This establishes a new cost baseline resulting in eventual O&M and DM&E cost savings, as seen toward the right tail of the graph in Figure 3.

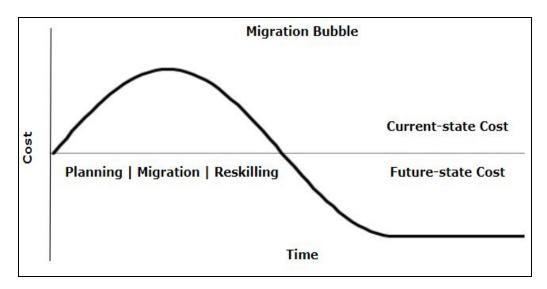


Figure 3: The Migration Bubble. This figure illustrates the significant increase caused by running current-state and future-state systems in parallel. While the future state shows a rebaselining of costs below the current-state costs, the actual cost of operating future-state systems depends on how many servers and support systems can be decommissioned or consolidated as part of the application rationalization effort.

Hybrid solutions, where applications or systems are run in the cloud and on-premise simultaneously, can greatly increase the size of this migration bubble. In such cases, the technological solution has to be weighed against the increase in costs. Given the high cost of running on both environments, a hybrid solution will usually not be the best investment in the long term. However, some vital systems could be worth the increased cost to ensure they are secure before, during, and after migration.

Once the agency has taken the initial step of "lifting and shifting" a portion of its portfolio to an Infrastructure as a Service (IaaS) solution, for example, the agency will likely be able to build out its cloud capabilities over time. This must be done with caution. Many applications

cannot be effectively lifted-and-shifted into cloud environments without significant refactoring and modernization. Lift-and-shift is the least mature cloud migration option, so agencies are unlikely to realize all of the benefits of cloud until they consider, for example, a containerization or serverless model. Increasing maturity can continue to decrease costs, but eventually the agency is likely to see diminishing returns from increasing their cloud capabilities. It is important to keep in mind that beyond a certain point, marginal improvements in service delivery from advanced cloud services may not realize the cost savings described in Figure 3 or the benefits described above.

As automation and abstraction capabilities mature, agencies will be able to focus more on mission and service delivery while also streamlining their business functions. Automation can increase productivity as staff members are freed from low-level maintenance on applications and can spend time innovating or focusing on other high-priority issues. With staff productivity increasing as agencies mature, there will be less need to hire new, full-time staff. Beyond automation, tools in the cloud abstraction layer have the potential to streamline access to huge amounts of data and improve service delivery, but only certain mission functions will have both the criticality and the data needs to justify an investment in cloud abstraction.

#### 6.4 Develop Migration Strategy and Change Management Plan

To achieve the benefits of application rationalization, agencies require cultural buy-in from across the organization. Successful IT migration strategies require:

- Buy-in from senior leadership, the CIO, and the CFO to provide funds and backing for the migration effort;
- A communications strategy to inform and continually engage stakeholders;
- A vendor management plan to ensure contracts align to migration strategy;
- A workforce development plan to help end users adapt to the new environment; and
- A migration timeline and workflow map to execute migration strategy.

Workforce development is a critical part of Cloud Smart and is essential to a successful application rationalization and migration strategy. Agencies must not only train their staff on how to migrate into the new environment, but they must have enough competency to use the tools to make key decisions regarding future modernization plans. Agencies that outsource O&M or DM&E risk losing significant institutional knowledge when contracts end or new vendors are added.

## Case Study: Application Placement

Since migrating to a new environment is both a technical and cultural challenge, successful migration plans will account for both. A small component of a much larger agency successfully migrated its applications to the cloud by strategically addressing the technical and cultural parts of migration. While implementing a cloud migration is a huge task that requires its own playbook, this case study will highlight the key areas that the component focused on:

- Cloud roadmap the component created a roadmap explaining what the component sought to achieve from the cloud, the relevant stakeholders that needed to be engaged, the processes that needed to be established, the resources available for a successful migration, etc. The purpose of the roadmap was to understand the current environment from a skills and technical standpoint and to map out what the shared vision for the cloud was among relevant stakeholders. The component made sure all IT staff had a chance to provide input and briefed senior management on the cloud roadmap to establish executive buy-in.
- **Network considerations** many applications have intra-agency or inter-agency network considerations. A full understanding of the network topology and path to the cloud is critical for success. This understanding allowed the component to quickly identify any business outages as it moved into a new environment, additional costs required to support applications, as well as other stakeholders who needed to be involved with the cloud migration effort. Being fully engaged with network vendors and shared service providers, coupled with internal network expertise, are key factors for success.
- Training ensuring federal and vendor IT personnel could continue to support applications in the new environment allowed the component to keep costs low because new talent did not need to be brought in. It also increased cost savings because the remaining component staff could take advantage of cloud benefits. The component hosted formal training supported by vendors; ran virtual labs; and posted information on internal chat rooms, internal blogs, and LinkedIn for staff's convenience, in addition to encouraging attendance at external trainings. The component also hosted pilots with vendors where staff could experiment in the new environment. Training was a key component in driving the cultural changes needed for a successful migration because it demystified the cloud for staff and gave them the confidence to operate in that new environment.
- **Lift and shift, refractor, rehost** before moving any application into the cloud, the component had to determine which method it would use to deploy

applications. Depending on their business value, costs, and technical capabilities, the component determined that certain applications were ready for lifting and shifting into the new environment while others needed code updates to operate in the cloud. Because the component recognized that different applications needed to be treated differently, the method of delivery also required application-specific resources and planning. In the long term, the component is going through a major system modernization effort to update their application architecture and take better advantage of cloud services.

While every agency will require a tailored approach for migration, whether to the cloud or to a different environment, the above characteristics should be captured in any agency's migration plan. When compared to the larger agency, the component had a smaller universe of stakeholders to collaborate with and satisfy. While this made developing and implementing the migration simpler than an enterprise-wide migration, their practices are still applicable to any size organization. As with other topics in application rationalization, constant and clear communication between the mission, IT, and business sides of the enterprise will ensure necessary buy-in for any migration strategy while also guaranteeing the right information is shared, regardless of which environment an application is moved.

# Conclusion

Application rationalization is integral to portfolio management and IT modernization. The six-step application rationalization process described in this playbook provides a structured approach that agencies are encouraged to use for future portfolio management and cloud migration strategies. Agencies that develop an authoritative application inventory will empower their leaders to make more informed IT strategies, allow procurement offices to buy services more efficiently, and enable users to deliver mission services to customers.

For some agencies, migrating on-premise applications to the cloud is prohibitively expensive and does not enhance service delivery. For other agencies, the benefits of hosting applications in cloud environments, such as increased productivity, scalability, agility, and operational resilience, justifies the upfront costs. This playbook encourages agencies to take a holistic view of the costs and benefits of migrating applications from on-premise to different environments including the business value, technical fit, and TCO.

This playbook is designed to supplement the federal government's Cloud Smart strategy, which focuses on workforce, security, and procurement. This playbook reinforces the need to reskill federal employees to operate and deliver mission service in any environment, compare security and backup costs in on-premise versus cloud environments, and rethink procurement processes to make smarter buying decisions that account for the TCO and work with existing CPIC guidance. Ultimately, application rationalization is a component of a broader federal strategy to use IT and services in a way that enables agencies to perform their missions faster and more effectively.

This playbook is intended to be a living document and is subject to future updates. Readers are encouraged to provide feedback and engage with other IT practitioners across the federal government. To provide feedback or learn more about potential collaboration opportunities, email the Data Center Optimization Initiative (DCOI) PMO at <a href="mailto:dcoi@gsa.gov">dcoi@gsa.gov</a>.

Agencies are encouraged to join the Cloud & Infrastructure Community of Practice (C&I CoP) and the C&I CoP's Application Rationalization Working Group. The CoP is a forum for federal practitioners to collaborate with their peers on cloud and IT infrastructure matters. The working group will serve as a dedicated space to add to this playbook and to discuss other relevant application rationalization matters. C&I CoP meetings are held on the first Wednesday of each month, except in August and January. For more information on the C&I CoP, the Application Rationalization Working Group, and to learn how to join either, email <a href="mailto:dcoi@qsa.qov">dcoi@qsa.qov</a>.

## Appendix I - Business Value Sample Questions

- What problem was this application designed to address?
- List the business process(es) this application supports (e.g., quarterly reporting to OMB, internal project management, order management transaction processing).
- When was this application originally developed?
- Who is paying for this application and how is it being funded?
- Which department business lines are using this application and where are they located?
- Is this application used by customers outside of the department?
- What is the application's average annual utilization?
- Does the information within this application need to be kept and stored? If so, for how long?
- Does the capability/functionality exist within another application? If yes, provide the name of the application(s). If no, reply None.
- How are you training new users of the application?
- What is the strategic direction of this application? Is there documentation for this plan?
- What is the importance of the application to the user's duties?
- How satisfied are you with the features of the application?
- How satisfied are you with the usability of the application?
- What effect would a 24-hour, unplanned outage of this application have on your organization?
- How well does this application meet its intended business requirements?
- Is this application an authoritative source/Exclusive Record of Origin (ROO) for the data it stores?
- Does this application have security controls in place?
- Does this application have redundancies in place to ensure continuity of operations?
- Does this application interface with and/or depend upon other applications?
- Is the application stack aligned with supported versions, or do parts of the application depend on obsolete technology?
- Does the application have maintenance issues that affect business operations?
- Is the application flexible and able to meet changing business requirements?
- Does this application require specialized expertise to maintain?
- Can this application quickly scale to handle greater transaction volumes and support

- additional users (internal or external to your organization)?
- What impact does upgrading the application software version have on other components of the application (e.g., custom features, permissions, etc.)?
- What is the timeline for this application to be sunsetted or retired?
- Can the application be moved to and run in a cloud efficiently?
- Does the application developer use the following modern development practices (e.g., Continuous Development/Continuous Integration; Configuration as Code; Version Control; Automated Testing; Agile, [including Scrum, Lean, SAFe])?
- How much data does this application store?

## Appendix II - Technical Fit Sample Questions

- What office or component is responsible for the application's IT support/administration?
- List all contractor companies that support this application.
- Who is hosting this application? Is this application in the cloud?
- How many change requests do you receive per year?
- Does this application receive information from other applications?
- Does this application send information to other applications?
- What licenses are associated with the use of this application (if applicable)?
- Does this application have a valid ATO?
- Is the application web enabled? If yes, provide the URL.
- Is this application mobile enabled?
- How do users access/log in to this application?
- What databases does the application use?
- What reporting and analysis (BI) technology does the application use?
- What application and/or web server does the application use?
- What programming languages does the application use?
- What operating systems does the application use?

# Appendix III - Policies and Guidelines

Below is a list of official policies and guidelines that can impact how agencies determine their requirements in developing an application rationalization strategy.

Short Title and Link	Full Title
<u>PMA</u>	The President's Management Agenda
MEGABYTE Act	Making Electronic Government Accountable By Yielding Tangible Efficiencies Act of 2016 or the MEGABYTE Act of 2016
<u>FITARA</u>	Federal Information Technology Acquisition Reform Act
FITARA Scorecard	House Committee on Oversight and Government Reform (OGR) Biannual IT Scorecard (See page 6)
FITARA Guidance	Templates, resources and guidance to help agencies implement FITARA
CAP Goals	Cross-Agency Priority Goals
FY20 IT Budget - Capital Planning Guidance	FY20 IT Budget - Capital Planning Guidance
OMB Circular A-130	Managing Information as a Strategic Resource (See Appendix II: Responsibilities for Managing Personally Identifiable Information)
M-15-14	Management and Oversight of Federal Information Technology
M-16-02	Category Management Policy 15-1: Improving the Acquisition and Management of Common Information Technology: Laptops and Desktops
M-16-12	Category Management Policy 16-1: Improving the Acquisition and Management of Common Information Technology: Software Licensing
M-16-21	Federal Source Code Policy: Achieving Efficiency, Transparency, and Innovation through Reusable and Open Source Software
M-17-22	Comprehensive Plan for Reforming the Federal Government and Reducing the Federal Civilian Workforce
<u>M-18-23</u>	Shifting From Low-Value to High-Value Work